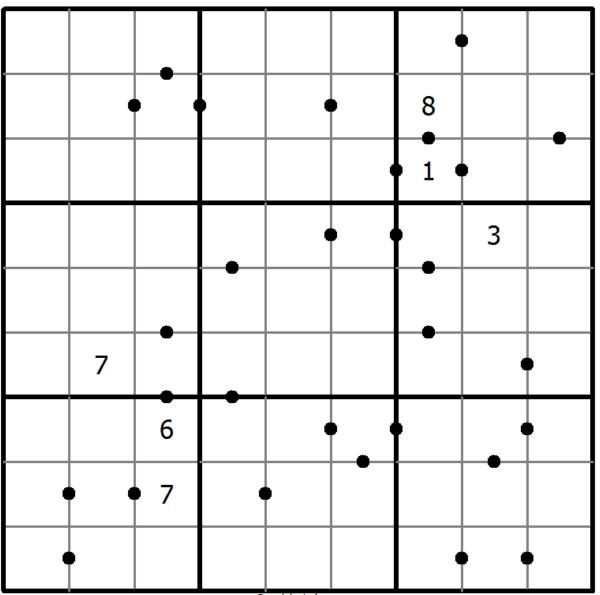
Answer 8 sudoku

Place a digit from 1 to 9 into each of the empty squares so that each digit appears exactly once in each of the rows, columns and the nine outlined 3x3 regions.

A dot between two cells indicates that the result of at least one of the basic operations (addition, subtraction, multiplication, division) of the numbers in these two cells is 8. Is the dot missing, no one of the basic operations results in an 8.





© sudoku.today

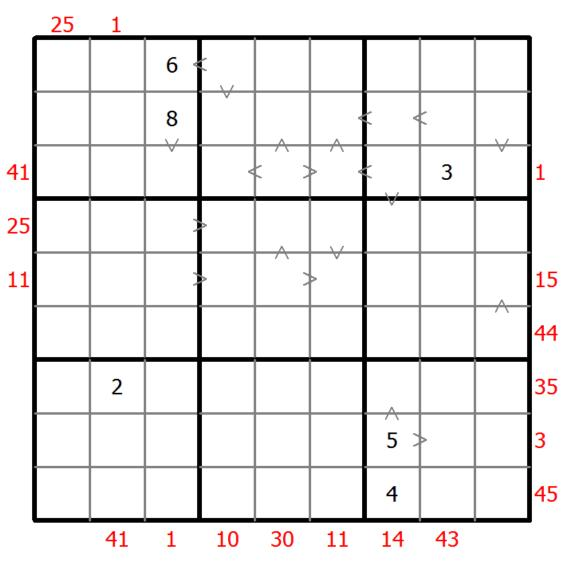
<u>Sudoku Today</u> (https://sudoku.today) <u>Samurai Sudoku</u> (https://samuraisudoku.com)

Hybrid Sudoku (X Sums + Greater Than)

Place a digit from 1 to 9 into each of the empty squares so that each digit appears exactly once in each of the rows, columns and the nine outlined 3x3 regions.

Each number outside the grid is the sum of the first X numbers placed in the corresponding direction, where X is equal to the first number placed in that direction.

Digits have to be place in accordance with the "greater than" signs.



© sudoku.today

<u>Sudoku Today</u> (https://sudoku.today) <u>Samurai Sudoku</u> (https://samuraisudoku.com)

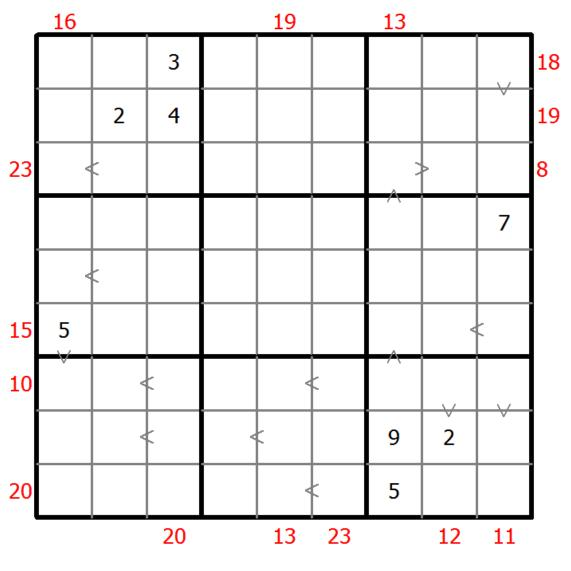


Hybrid Sudoku (Greater Than + Sum Frame)

Place a digit from 1 to 9 into each of the empty squares so that each digit appears exactly once in each of the rows, columns and the nine outlined 3x3 regions.

Digits have to be place in accordance with the "greater than" signs.

Digits outside the grid indicate the sum of the first 3 digits in the corresponding direction.



© sudoku.today

<u>Sudoku Today</u> (https://sudoku.today) <u>Samurai Sudoku</u> (https://samuraisudoku.com) <u>Newdoku</u> (https://newdoku.com) <u>Sudoku Puzzle</u> (https://www.sudokupuzzle.org)

https://sudoku.today/g-hybrid-sudoku-greater-than-sum-frame/23852c2ed23.html

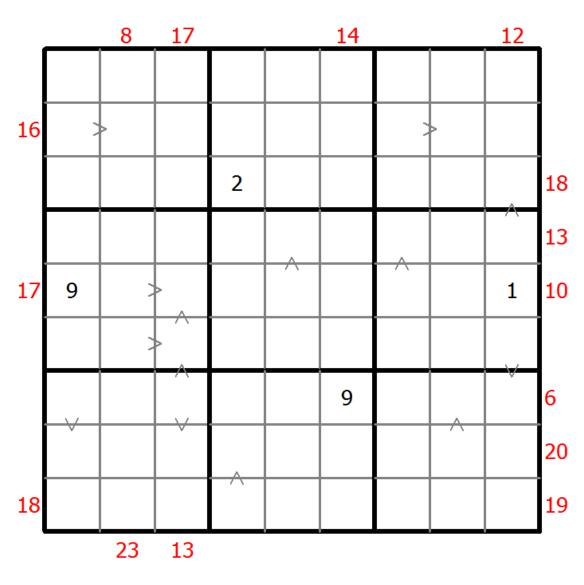


Hybrid Sudoku (Greater Than + Sum Frame)

Place a digit from 1 to 9 into each of the empty squares so that each digit appears exactly once in each of the rows, columns and the nine outlined 3x3 regions.

Digits have to be place in accordance with the "greater than" signs.

Digits outside the grid indicate the sum of the first 3 digits in the corresponding direction.



© sudoku.today

<u>Sudoku Today</u> (https://sudoku.today) <u>Samurai Sudoku</u> (https://samuraisudoku.com)






X Sums Sudoku

Place a digit from 1 to 9 into each of the empty squares so that each digit appears exactly once in each of the rows, columns and the nine outlined 3x3 regions.

Each number outside the grid is the sum of the first X numbers placed in the corresponding direction, where X is equal to the first number placed in that direction.





<u>Sudoku Today</u> (https://sudoku.today) <u>Samurai Sudoku</u> (https://samuraisudoku.com)

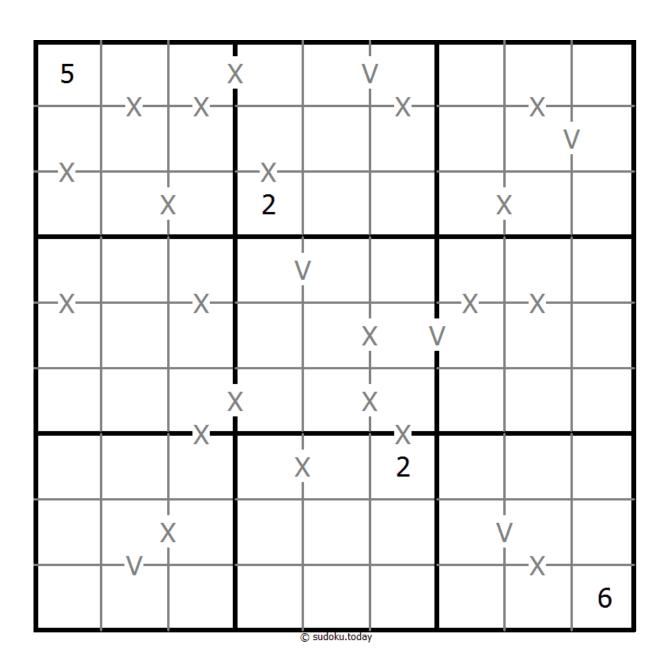
XV Sudoku

Place a digit from 1 to 9 into each of the empty squares so that each digit appears exactly once in each of the rows, columns and the nine outlined 3x3 regions.

Adjacent cells with digits summing to 5 are marked by V, while those summing to 10 are marked by X. All possible V and X are marked.



(Solution)



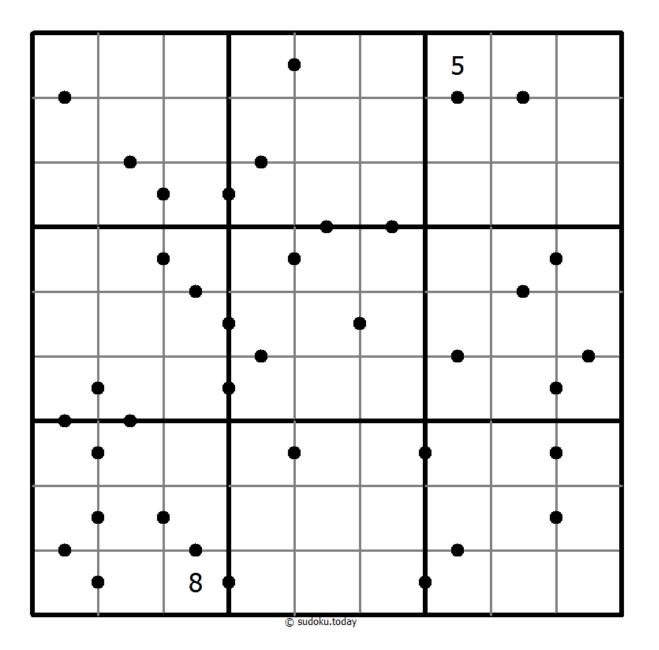
Sudoku Today (https://sudoku.today) Samurai Sudoku (https://samuraisudoku.com)

Ten-Eleven Sudoku

Place a digit from 1 to 9 into each of the empty squares so that each digit appears exactly once in each of the rows, columns and the nine outlined 3x3 regions.

A dot between two cells indicates that the sum of the numbers in these cells is 10 or 11. If no dot between two cells the sum of the numbers in these cells must not be 10 or 11.





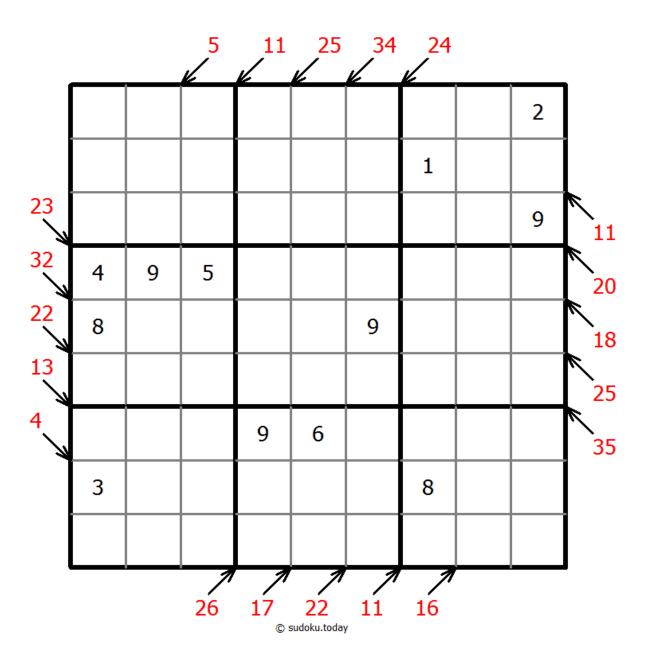
<u>Sudoku Today</u> (https://sudoku.today) <u>Samurai Sudoku</u> (https://samuraisudoku.com)

Little killer sudoku

Place a digit from 1 to 9 into each of the empty squares so that each digit appears exactly once in each of the rows, columns and the nine outlined 3x3 regions.

Numbers with arrows indicate sum of the numbers in each direction.





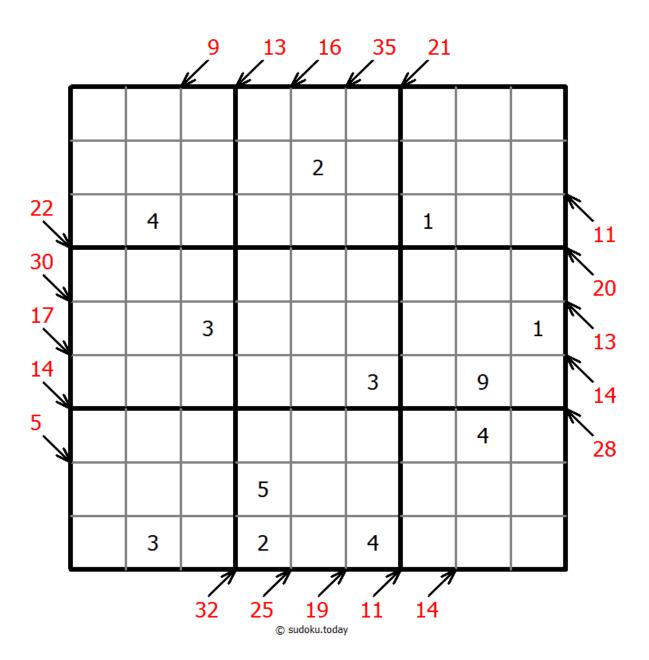
<u>Sudoku Today</u> (https://sudoku.today) <u>Samurai Sudoku</u> (https://samuraisudoku.com)

Little killer sudoku

Place a digit from 1 to 9 into each of the empty squares so that each digit appears exactly once in each of the rows, columns and the nine outlined 3x3 regions.

Numbers with arrows indicate sum of the numbers in each direction.





<u>Sudoku Today</u> (https://sudoku.today) <u>Samurai Sudoku</u> (https://samuraisudoku.com)

Clone Sudoku

Place a digit from 1 to 9 into each of the empty squares so that each digit appears exactly once in each of the rows, columns and the nine outlined 3x3 regions.

Grey cells in the grid represent many cloned areas. Digits in these areas on corresponding positions must be identical. Cloned areas are only moved, without rotation or reflection.



		2		6				
6		5						
			9				6	5
	4	6	2		9	7	8	
8	2				3			
						9		8
				4		6		

© sudoku.today

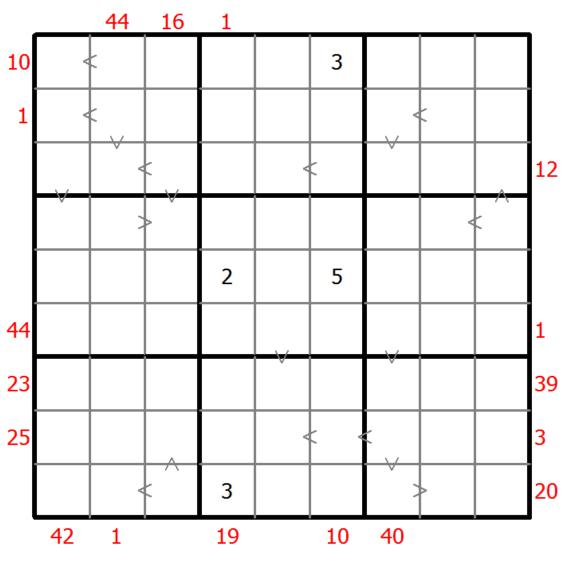
<u>Sudoku Today</u> (https://sudoku.today) <u>Samurai Sudoku</u> (https://samuraisudoku.com)

Hybrid Sudoku (X Sums + Greater Than)

Place a digit from 1 to 9 into each of the empty squares so that each digit appears exactly once in each of the rows, columns and the nine outlined 3x3 regions.

Each number outside the grid is the sum of the first X numbers placed in the corresponding direction, where X is equal to the first number placed in that direction.

Digits have to be place in accordance with the "greater than" signs.



© sudoku.today

<u>Sudoku Today</u> (https://sudoku.today) <u>Samurai Sudoku</u> (https://samuraisudoku.com)

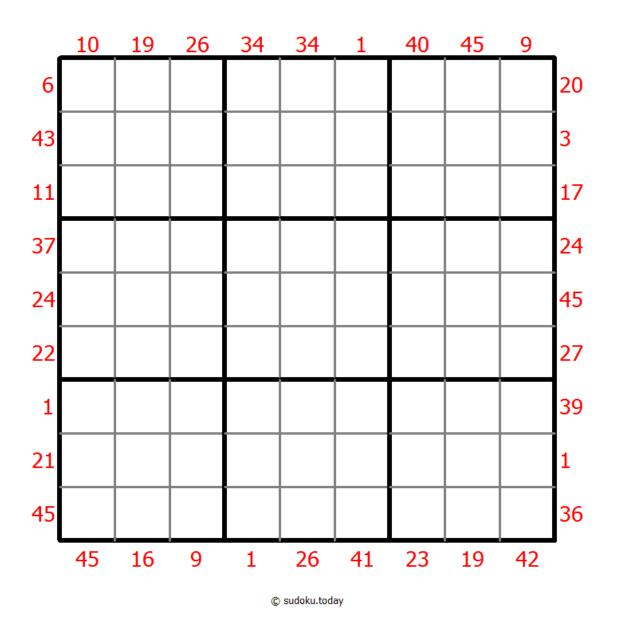


X Sums Sudoku

Place a digit from 1 to 9 into each of the empty squares so that each digit appears exactly once in each of the rows, columns and the nine outlined 3x3 regions.

Each number outside the grid is the sum of the first X numbers placed in the corresponding direction, where X is equal to the first number placed in that direction.





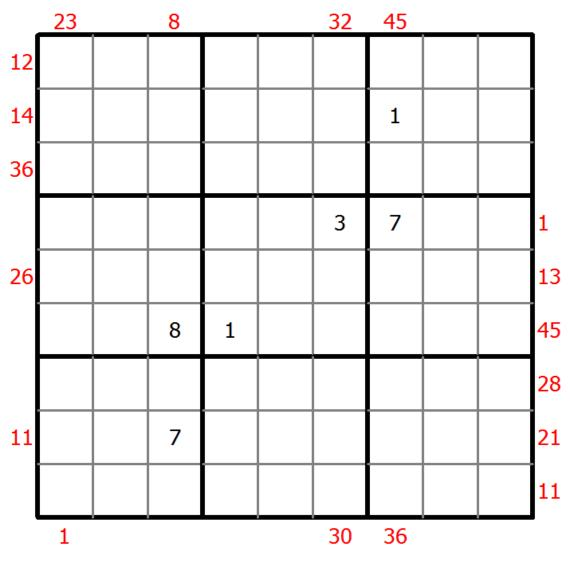
<u>Sudoku Today</u> (https://sudoku.today) <u>Samurai Sudoku</u> (https://samuraisudoku.com)

X Sums Sudoku

Place a digit from 1 to 9 into each of the empty squares so that each digit appears exactly once in each of the rows, columns and the nine outlined 3x3 regions.

Each number outside the grid is the sum of the first X numbers placed in the corresponding direction, where X is equal to the first number placed in that direction.





© sudoku.today

<u>Sudoku Today</u> (https://sudoku.today) <u>Samurai Sudoku</u> (https://samuraisudoku.com)

Odd Even Sudoku

Place a digit from 1 to 9 into each of the empty squares so that each digit appears exactly once in each of the rows, columns and the nine outlined 3x3 regions.

Cells with shaded squares contain even digits. Cells with shaded circles contain odd digits.



(Solution

8							
	2				9		3
4			6				
		3					5
1	7						2
		1					
9		5		6			
	5		2				1
			1 sudeku tedav			2	

© sudoku.today

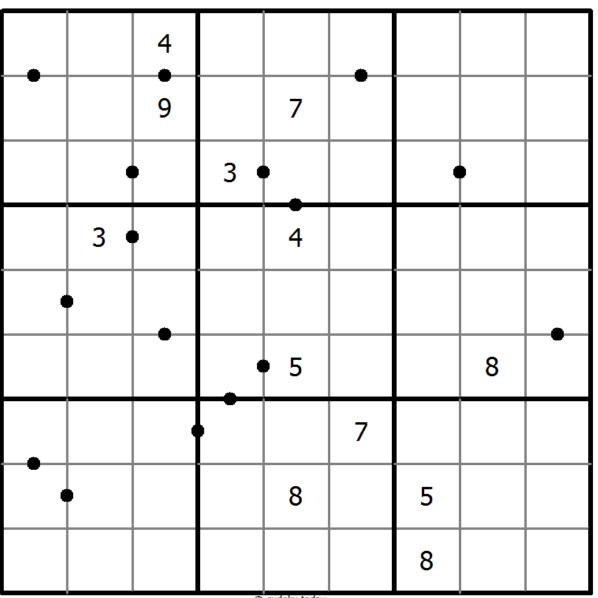
Sudoku Today (https://sudoku.today) Samurai Sudoku (https://samuraisudoku.com)

Perfect Squares

Place a digit from 1 to 9 into each of the empty squares so that each digit appears exactly once in each of the rows, columns and the nine outlined 3x3 regions.

A dot between two cells indicates that the digits in the two cells form a double digit square number in the reading direction. there are no square numbers marked by a dot.





© sudoku.today

<u>Sudoku Today</u> (https://sudoku.today) <u>Samurai Sudoku</u> (https://samuraisudoku.com)

Give me Five Sudoku

Place a digit from 1 to 9 into each of the empty squares so that each digit appears exactly once in each of the rows, columns and the nine outlined 3x3 regions.

Sum and difference of two orthogonally adjacent numbers must not be 5.



© sudoku.today

<u>Sudoku Today</u> (https://sudoku.today) <u>Samurai Sudoku</u> (https://samuraisudoku.com)

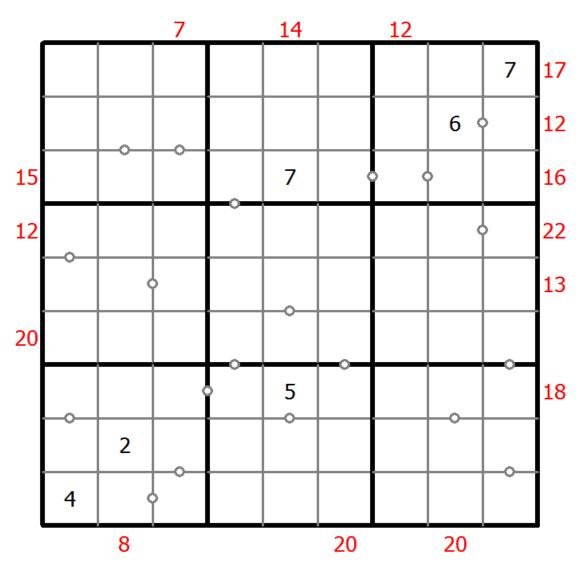
(Solution

Hybrid Sudoku (Consecutive Pairs + Sum Frame)

Place a digit from 1 to 9 into each of the empty squares so that each digit appears exactly once in each of the rows, columns and the nine outlined 3x3 regions.

There are some dots between cells. The numbers on each side of a dot must always be consecutive. Not all possible dots are marked.

Digits outside the grid indicate the sum of the first 3 digits in the corresponding direction.



© sudoku.today

<u>Sudoku Today</u> (https://sudoku.today) <u>Samurai Sudoku</u> (https://samuraisudoku.com)

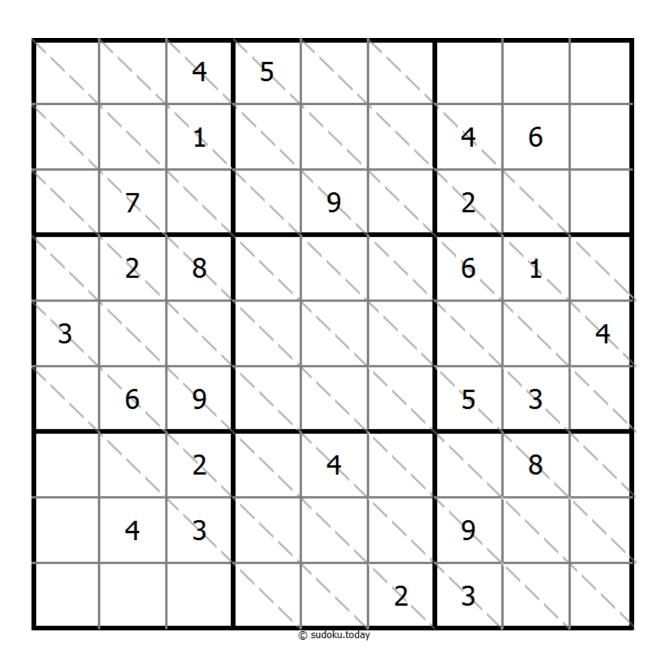
Multi Diagonal Sudoku

Place a digit from 1 to 9 into each of the empty squares so that each digit appears exactly once in each of the rows, columns and the nine outlined 3x3 regions.

Digits do not repeat along the marked diagonals.







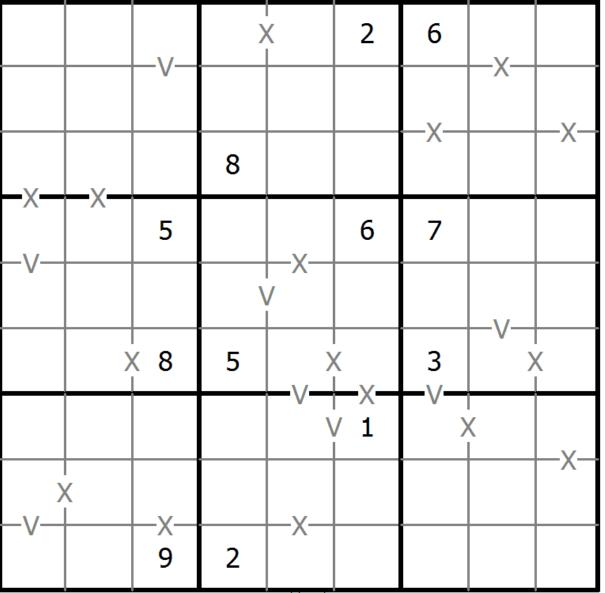
Sudoku Today (https://sudoku.today) Samurai Sudoku (https://samuraisudoku.com)

XV Sudoku

Place a digit from 1 to 9 into each of the empty squares so that each digit appears exactly once in each of the rows, columns and the nine outlined 3x3 regions.

Adjacent cells with digits summing to 5 are marked by V, while those summing to 10 are marked by X. All possible V and X are marked.





© sudoku.today

<u>Sudoku Today</u> (https://sudoku.today) <u>Samurai Sudoku</u> (https://samuraisudoku.com)

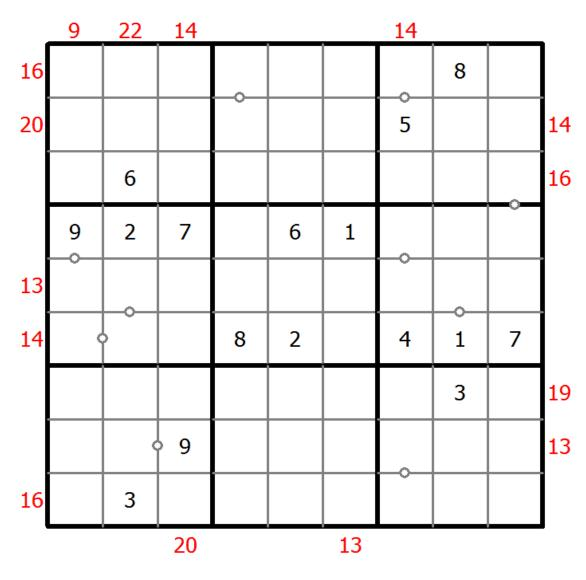
Hybrid Sudoku (Consecutive Pairs + Sum Frame)

Place a digit from 1 to 9 into each of the empty squares so that each digit appears exactly once in each of the rows, columns and the nine outlined 3x3 regions.

There are some dots between cells. The numbers on each side of a dot must always be consecutive. Not all possible dots are marked.



Digits outside the grid indicate the sum of the first 3 digits in the corresponding direction.



© sudoku.today

<u>Sudoku Today</u> (https://sudoku.today) <u>Samurai Sudoku</u> (https://samuraisudoku.com)